

The Hawkeye 722LC, 722HC and 922 provide accurate load trending information with a proportional 0-5VDC output signal. Preset slide-switches provide easy field setup of sensed amperage range without clumsy jumpers.

APPLICATIONS

Load trending





ORDERING INFORMATION

MODEL	AMPERAGE RANGE	OUTPUT TYPE
H722LC Solid-Core	0-10/20/40A	0-5VDC, self-powered
H722HC Solid-Core	0-50/100/200A	0-5VDC, self-powered
H922 Split-Core	0-30/60/120A	0-5VDC, self-powered



ACCESSORIES

Universal Power Supply, Universal Mounting Bracket Kit...See page 234

Solid- & Split-Core 0-5VDC Output Self-Powered

Self-powered analog current sensor simplifies installation

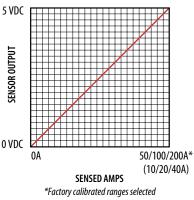
- No external power required for sensor...eliminate power supplies
- Self-gripping split-core for fast retrofit installation... no need to remove conductor (H922)
- Economical solid-core models feature adjustable bracket for easy alignment
- No jumpers on unit...reduces installation error

Selectable factory calibrated ranges up to 200A for increased flexibility and resolution

- Factory calibrated switch-selectable ranges for high resolution and installation ease
- Three field-selectable ranges per unit...fewer versions to choose from, stock, and install
- Mounting bracket for installation flexibility
- 5-year limited warranty

H722HC(LC) LINEAR OUTPUT

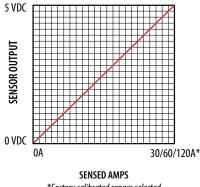
Scale software as shown



with the amperage range switch

H922 LINEAR OUTPUT

Scale software as shown



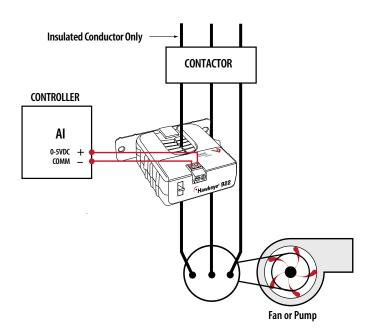
*Factory calibrated ranges selected with the amperage range switch



🞽 800.354.8556

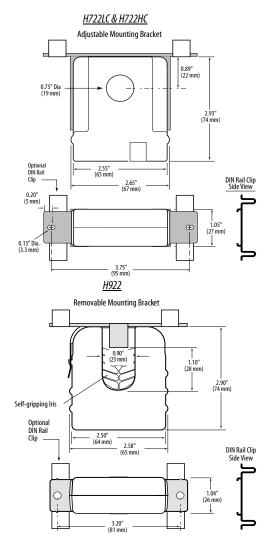


APPLICATIONS/WIRING EXAMPLE



C

DIMENSIONAL DRAWINGS



SPECIFICATIONS

Amperage Range	See ordering table
Output	0-5VDC Self-Powered
Insulation Class	600VAC rms (UL), 300VAC rms (CE)
Frequency	50/60Hz. nominal
Temperature Range	-15° to 60°C
Humidity Range	10-90% RH non-condensing
Accuracy	$\pm 2\%$ F.S. from 10% to 100% of F.S.
Response Time	2 sec.
Dimensions (H722LC & H722HC)	2.93" (74mm) x 2.65" (67mm) x 1.05" (27mm)
Sensor Hole Size	0.75" (19mm) Diameter
Dimensions (H922)(LxWxH)	2.90" (74mm) x 2.58" (65mm) x 1.04" (26mm)
Sensor Hole Size(LxW)	1.10" (28mm) x .90" (23mm)

Specification Note: For CE compliance, conductor shall be insulated according to IEC 61010-1:2001, Installation Category III or equivalent. The unit design provides for basic insulation only. For applications requiring double or reinforced insulation, please contact the factory. 6



